
A Teaching Resource from Children's Poet,
Andrew Collett.
www.wackyverse.com

Poetry Points
Getting Children Started
With Poetry.



Poetry Points from Children's Poet

Andrew Collett



It's As Easy As

Teacher Tips

Before You Start

Get the class to make a list of as many objects as they possibly can think of. Now, read the poem 'It's As Easy As ...'. Explain that the poem is all about things which are impossible to do. Tell the class it is their turn to come up with examples of unlikely or impossible happenings.

Possible Problem Areas

There should be few problems with this exercise once children have found their way around the poem. However, as ideas can come fairly rapidly from children with this piece, ask them to be highly selective in their final choice of suggestions. As always, the more unusual their idea, the better!

Objectives

To enable to children to produce a simple list poem using a prescribed structure.

The Next Step

Get the children to look at the pictures on their sheet in order to prompt them with some initial ideas. With further prompting, the children should be able to come up with plentiful examples on the things it would be impossible to get their mothers, fathers, sisters and brothers to do. Read the poem to them again. Explain that they are going to borrow the structure of 'It's as easy as ...' in their own ideas.

And Finally ...

This poem is one which readily lends itself to performance. Get the children to choose their 'best' idea. The class are now ready to perform a group poem. With everyone joining in with the initial 'It's as easy as ...' before the beginning of each new idea, work round the whole group.

Poetry Points from Children's Poet

Pupil Page

t's As Easy As

It's as easy as walking with your feet in the air or trying to cuddle a big grizzly bear.

It's as easy as giving your last sweet away or asking your teacher to come out and play.

It's as easy as tying your shoes with one hand or telling a duck to live on dry land.

It's as easy as asking the Queen round for tea or sitting a crocodile down on one knee.

It's as easy as stretching a bicycle tyre, or asking a dragon to put out his fire.

It's as easy as counting the stars in the sky, or asking a crocodile to put on a tie.

It's as easy as giving a ghost quite a fright, or asking a bat to stay in at night.


It's as easy as getting the vicar to laugh, or asking a spider to jump out the bath.

It's as easy as this, it's no piece of cake, trying to get rid of my toffee-tooth ache!

To Do!

Look at the pictures. You need to choose some of these to help you with your poem. For example, if you choose the snail then think of one thing a snail could never do! Of course, a snail could never win a race! So, your idea would look like this:

It's as easy as getting a snail to win a race!



Poetry Points from Children's Poet

Andrew Collett



Time

poetry Points Teacher Tips

Before You Start

Give the children two pieces of scrap paper. Ask them to write down the word 'slow' on one and 'fast' on the other.

Read out some examples of situations where time seems to go quickly and where it seems to go slowly. Get them to vote with their bits of paper by holding them up for each situation.

Possible Problem

Areas

With younger children the whole concept of time appearing to pass slowly or quickly may be difficult to demonstrate. Some children commonly answer that trains and aeroplanes go quickly. So, plenty of pre-work in the oral stage might be needed with this age group. You might like to use some of the example situations on the pupil sheet to overcome this.

Objectives

To develop an individual list poem through the selection of children's 'best' ideas.

To perform this in front of the whole class.



The Next Step

Get the children to make two columns on a scrap of paper with the titles 'slow and 'fast'. Tell them that you are looking for unusual and odd ideas. In other words, originality! Some will ask if the poem, like that on the sheet, has to rhyme. Rhyme can stifle creativity at this stage - they can work on that later.

And Finally ...

Get the children to choose their 'best' idea from their own list. Remind them that they are looking for ideas that are probably very different from those of others in the class. They are now ready to perform their time piece poem!

Poetry Points from Children's Poet

Pupil Page

Time



When I'm running a race or stood in a queue, when I'm left at my grandma's with nothing to do.

When I'm sat all alone or with nowhere to go, these are the moments when time passes slow.

When I'm playing a game or holding Dad's hand, when I'm running through puddles or building with sand.

When I'm climbing a tree or snow fills the air, these are the moments when there's no time to spare!



Slow

Fast

To Do!

Use this sheet to write down as many ideas for when time seems to pass slowly or quickly. Use the ideas in the boxes to help, but include plenty of your own! Now you are ready to write your own list poem. Begin each line with 'Time passes slowly when ..' or 'Time passes quickly when ...'

When I'm waiting for my mum to get off the phone.

When I'm having my teeth pulled out!

When I'm eating cabbage - yuck!

Eating chocolate.

Christmas Day!

Watching my favourite football team score!

Spending money!

Poetry Points from Children's Poet

Andrew Collett

poetry Points Teacher Tips

Riddles

Before You Start

Ask everyone to write down the name of an object. They must not tell anyone what this is. Playing the 'yes and no' game children will now work in pairs to ask one another for clues about the identity of their object. Children cannot answer with 'yes' or 'no' in response to questions. This will help them in formulating clues.

Possible Problem Areas

Children will probably have problems in understanding quite what constitutes a riddle. Clues offered by children as to the nature of their object are unlikely to be subtle. At this stage stress that their clues must tell the truth or encourage them to use 'half-truths'. In other words, not to give too much away!

Objectives

To demonstrate that there are many ways of describing an object or person. To get children to carefully consider their choice of language in writing a description or poem.

The Next Step

Explain to the class that they are all going to be real detectives and that they must work out what the two poems are about. Read the riddles line-by-line. Ask children to jot down what they think the poem is about. Stop before the last give-away line. Get the children to justify their answers. Now reveal the truth.

Get them to fill out the ridder's grid with their clues.

And Finally ...

The children might like to place objects in boxes with only a small hole in the lid. Other children might like to guess as to its identity by feeling the object and reading a set of clues written on the box. Children might like to generate a set of riddle labels for classroom cupboards. The reader would then have to guess their contents.

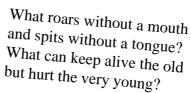


Poetry Points from Children's Poet


Pupil Page

RiddleS

It's around you all the time
but you can't touch it at all,
it's neither very big
and neither very small.
It smells of fish and chips,
or anything like that.
It's not so very thin
and not so very fat.
It's there on the table
and under every chair,
it's what we need to read a poem
it's what we all call air!



What runs in all directions whilst stretching ever higher? What is it? Don't you know? It's something we call fire.



60

To Do!
Think of an object. It needs to be something everyone in your class is likely to have heard about.
Now, look at the grid.
See if you can answer the questions.
Finished?
Now you have the start of your riddle. Order your ideas into sentences!

How often might you What one thing could see your object? never go with your object? Say where you would If you could change never find your its name, what would object. you call it? Draw a disguised Write down one thing picture of your object that goes well with in the square below. your mystery object. Do not make this too obvious! What one thing could your object never do?

Poetry Points from Children's Poet

Andrew Collett



LOVE IS

poetry Points Teacher Tips

Before You Start

Read the poem. Discuss how difficult it can sometimes be to get along with your own family. Get everyone to come up with a situation where they have had to try really hard not to lose their temper with someone in their family. This will readily relate to neighbours and friends.

Possible Problem Areas

The whole discussion process might turn into a moaning and groaning session about brothers and sisters. To a point, this is to be welcomed so long as it does not overide the ultimate purpose of the task. Some children might also not have the maturity to consider love in the context of their brother or sister so this will need to be explained.

Objectives

To write a list poem.

To ask children to consider their thoughts and feelings in relation to their own family and friends.



The Next Step

After sharing their initial ideas the children might want to use the pupil help sheet. This asks them to write down their own ideas about what sometimes annoys them about members of their own family. The grid is just to get them started and most children should be able to extend their ideas fairly readily.

And Finally ...

Children might like to make a friendship certificate detailing all the qualities they consider a good friend must have. This could easily be extended to a 'good' brother/sister certificate.

Children might like to develop a 'top ten' of the most annoying habits for each member of their own family.

Poetry Points from Children's Poet

eupil Page

Love Is "

Love is saying you're sorry when red in the face, or letting your best friend come first in a race.

It's asking your mum if she's had a good day, or telling your dad that he's not turning grey.

It's buying your sister a big cuddly bear, or sharing your toys when it's not always fair.

It's helping your brother to find his lost kite, or reading his story at least once a night.

Love is looking away when others tease you for, of all of the things, love is the hardest to do! Read the sentences and see if you can fill in the gaps with your own ideas.

The hardest thing to do for my best friend would be to:
The hardest thing to do for my worst friend would be to:
The hardest thing to do for my mum would be to:
The hardest thing to do for my dad would be to:
The hardest thing to do for my brother would be to

The hardest thing to do for my sister would be to:

Think about your neighbour, your teacher, your grandma or grandad, the dinner lady, the Prime Minister, your pet, in fact anyone you can think of! Continue these on the back of this sheet!

Use your ideas to start your list poem. So, if the hardest thing to do for your sister would be to let her borrow your things, then your poem would start like this:

Love is letting my sister borrow my things.



Think of the very hardest thing you might have to do for every-one you know. Fill in the gaps on the sentences already started for you, then add some more of your own on paper. Think of all the different members of your family there are: cousins, grandparents, nephews, nieces etc



Poetry Points from Children's Poet

Andrew Collett

Trees

poetry Points Teacher T

Before You Start

Ask children to bring an object from home. From these they are going to attempt some initial simile work. Using the 'five senses' technique, have children place their objects in a close box so others cannot see. Orally, get the children to describe what their object is like: smells like, feels like etc

Possible Problem Areas

Firm guidance will probably be needed on exactly what objects might be brought into school - you may prefer to choose these yourself! As in any imaginative activity there will be many who will write down only their first responses to the five senses activities.

Objectives

To develop skills of description through simile work.

The Next Step

It is now time to take the children out into the playground to find some trees! Having already worked with the structure of a simile, ask them to fill in the pupil worksheet. They may want to place several ideas into each box and extend these onto rough paper. Bark rubbings are a good place to start in order to get the children to think about the texture of their tree.



And Finally ...

Read the poem. Get the children to pool their ideas in small groups and to choose two from each person. They are now ready to put this together as a group poem piece. And finally ... use the objects the children brought in to make a display area. Label these with the different responses from each child.

Poetry Points from Children's Poet

Andrew Collett

a@wackyverse.com - www.wackyverse.com

pupil Page

Trees

My tree's taller than a giant it's wider than a bus, it's larger than our football team ten times the size of us.

It's rough like a hedgehog with skin all brown and hard, it stands like a lamppost or a soldier left on guard.

It creaks in the wind like an old rocking chair, it rustles as you pass to let you know it's there.

It's older than my grandad it's wiser than us all, our tree in the garden stretching high and tall.

It's older than	It stands like a
T.1	T. 1 19
It's wider than a	It makes a noise like
It's taller than a	It's rough like a
	2022000
It smells like a	
It smells like a	
It smells like a	Elwy &
It smells like a	



To Do!

Choose a tree. See how many of the boxes you can fill with your own similes. Visit other trees so that you can fill as many boxes as possible. Do not write down the first thing which comes into your head. Consider you answers carefully and take plenty of time to stop and stare at your tree. Now put your ideas into sentences.

My bark rubbing

My leaf rubbing

Poetry Points from Children's Poet

Andrew Collett

Clouds

Teacher Tips

Before You Start

Draw a picture of a 'typical' fluffy cloud on the blackboard. The children will obviously recognise it as such. Now ask them to take a few moments to study one or two clouds. Get them to consider that, in fact, very few will look like your version on the board.

Possible Problem Areas

Children may not be able to see or fully spot a shape or picture.

Encourage children not to necessarily look for 'complete' picture shapes. Suggest that a cloud might look like a dragon with no teeth etc

Objectives

To develop children's imaginative instincts by getting them to look at everyday objects in an unusual light.

To introduce children to metaphors.

The Next Step

Take the children outside and ask them to sketch three very different clouds. They will need to use rough paper at first in preparation for their more detailed and final efforts. Ask them what the shape of each reminds them of. Do enforce that there is no 'right' or 'wrong' answer.

And Finally ...

Get the children to illustrate and develop their ideas. They may want to 'add' to their pieces and develop shape poems using their original ideas.



Poetry Points Clouds

eupil Page

It's a spaceship landing it's a grizzly bear, it's a wicked witch it's a giant's chair.

It's a puff of silver it's a snowdrop wide, it's a wave when crashing it's a mountain slide.

It's a dragon's tower it's a swan all proud, it's a snowman's castle it's my magic cloud! A feather duster A face with two noses A puff of smoke





To Do!

Choose four clouds to sketch.

Make sure they are very different from one another in shape and, if possible, colour. Once you have done this write down all of the things that the shape and size of your cloud reminds you of.

Remember, it can be anything at all. Take plenty of time with each one and see if you can come up with some really unusual ideas.



Poetry Points from Children's Poet

Andrew Collett

Without You

Teacher Tips

Before You Start

Get the class to make a list of as many pairs of objects or animals which might normally go together. From fish and chips to stawberries and cream this should present few problems. Younger children may be need to be prompted!

Possible Problem Areas

There should be few problems of understanding when using such a simple structure as this. However, the danger of such an exercise could be that children opt for only the simplest of paired words.

Objectives

To develop a simple list poem using a given structure.

To perform a short poem to the class.

The Next Step

Ask children to be selective in their choice of pairs. Get them to grade their ideas out of ten as to which they think are the most unusual and interesting. That is, those which are least likely to have been used by someone else. Otherwise we may end up with a list of 'buckets and spades' and 'mice and cheese'! Use the themes opposite to get them thinking.

And Finally ...

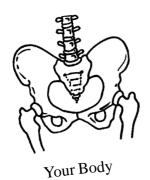
This particular piece lends itself to some rapid drama work. Ask children to work as a pair in demonstrating a simple action to illustrate their ideas.

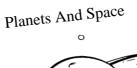
Finally, as appropriate, allow them to borrow the ending of my poem to give their piece a sense of structure.


Poetry Points from Children's Poet

Andrew Collett

a@wackyverse.com - www.wackyverse.com










Flowers and Plants



The Queen

Without you I'm like a street with no name I'm like a ship without sea or a firework without flame.


Without you I'm like a duck on dry land, for whatever I do you always understand!



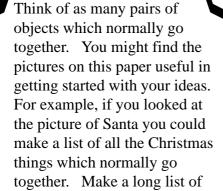
Christmas



Transport



Food



as many as you can

To Do!



Computers

Poetry Points from Children's Poet

Andrew Collett

Autumn

Teacher Tips

Before You Start

Ask the children to come up with a list of objects which we would find outside. For example, trees, hedgehogs, leaves, cars, birds, flowers, etc. Ask them to explain in what ways they are changed by the arrival of autumn. Some ideas might be: windows misting, cobwebs sparkling etc

Possible Problem Areas

For this to work well, the children will need to collect as much information on autumn as possible. A nature walk around the school together with some photographs to extend their experience will clearly help to develop their ideas.

Objectives

To write an open-ended list poem piece using the very minimum of given structure.

To extend and develop children's understanding of changes in seasons.



The Next Step

You should by now be gathering some useful vocabulary. The above is best tackled in groups.
Now, ask children to consider what arrivals there are in autumn, as opposed to simply listing objects which are affected. You could consider frost, dew, fireworks, ice, conkers, fog, etc. Ask them to list an action word for each: fog falls, fireworks shoot etc

And Finally ...

Read my poem. Get the children to work through the connecting pairs in the box and add these to their initial ideas. As appropriate and, according to ability, the children may be able to extend their ideas into similes:

'Autumn is a car coughing
...... like an old man first
thing in the morning'.
They are now ready to write!

Poetry Points from Children's Poet

pupil Page



Autumn Is

A shadow tall
A splash of gold,
A day cut short,
One playground, cold.

A conker race A crunch of feet, A lazy wasp One fireside treat.

A tree left bare A classroom bright, A flower folding One morning, white.

A sinking sun
A painted world,
A robin's song
One hedgehog, curled.

A silver mist A cowbweb's crown, A magic dressed In autumn's gown.



birds die

cars stretch

chimneys sneeze

puddles blaze

people fall

fog sparkle

flowers go back

clocks appear

cobwebs shiver

children hangs

bonfires go home

conkers smoke

coats choke

shadows freeze

To Do!

See if you can join up each of the pairs of words in the box above. The first one is done for you. There are not necessarily any right answers.

Now, with your first thoughts see if you can choose your best ideas and write these out with the starting title of 'Autumn Is'
Remember new idea, new line.

Poetry Points from Children's Poet

Andrew Collett

Water Words

Teacher Tips

Before You Start


Make a list of all the things which have anything to do with water: saucepans, steam engines, clouds, hosepipes, drains, boats etc. Use the extended sheet to help with this.

Possible Problem Areas

There's no substitute for being able to observe the rain falling prior to attempting this poem. However, as the weather is rarely likely to oblige, I have included an extension sheet to help develop ideas towards the end of the activity.

Objectives

To develop use of similes using a prescribed structure.



The Next Step

Look at the pupil sheet. Ask children to try and match up those words in the circle which best work with those in the square. There should be scope for discussion and argument over this.

Use plenty of photographs and pictures to generate ideas.

And Finally ...

Add those inital ideas from the brainstorming session to those on the sheet.
Using the extension sheet, try to develop a series of simile sentences.

Poetry Points from Children's Poet

Andrew Collett

 $a@wackyverse.com \ -www.wackyverse.com$

pupil Page

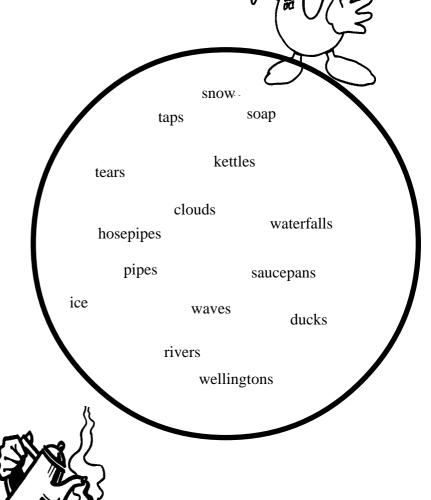
Water

Waves crash and then disappear giants paddle where no one can hear, raindrops race like stars shooting low and rivers rush with nowhere to go.

Shipwrecks creak down under the sea saucepans sizzle just before tea, hose pipes hiss like snakes in a spin and drains gurgle under their skin.

Baths bubble all steaming and hot coffee pours from out of its pot, waterfalls roar to warn you away, wishing wells wait to hear what you say.

Buckets tip when left by the door umbrellas drip onto the floor, snowmen melt into the ground and wellingtons splash like no other sound!



slides drip bubble gurgle splash roar steam twist gush hiss melts rumble float burst foam race roll swim thunder drizzles

See if you can match up the 'circle' words to those in the square. There won't be answers for every one, so see if you can add words of your own.

Use the EXTENSION sheet to complete your ideas.



Poetry Points from Children's Poet

Andrew Collett

If Children Ruled THE WORLD.

Teacher Tips

Before You Start

This is a fun poem which car also work with serious issues. Initiate a discussion about all the things children are unhappy with in the world. Try to set a rule that they can have one 'fun' and one 'serious' suggestion. So, suggestions could be as simple as having to eat vegetables or the number of wars around the world.

Possible Problem Areas

The danger is that suggestions made by children will not be balanced or considered.
There will be the usual 'get rid of all schools' or 'ban adults'. These ideas can be edited-out at the selection stage. However, do encourage off-beat and unusual - if impractical - ideas like central heating for playorounds or snow in July!

Objectives

To develop a list poem.
To initiate discussion on issues of importance to young people.

The Next Step

Suggest to children that they are going to be in charge of the world for a day. There will be immediate enthusiasm for this idea with suggestions of free sweets, banning of school etc.

Using the 'one fun' and 'one serious' rule ask them to develop a TOP TEN of rules they would make. Try to encourage fresh ideas for rules rather than simply a ban on those made by adults!

And Finally ...

Starting with the line 'If children ruled the world', encourage children to list their ideas. This is best done collaboratively. Spinoffs from this could be a board game with children working through their own ideas and rules with penalties for breaking these. This activity is a good way into a wide range of role playing activities.

Poetry Points from Children's Poet

Andrew Collett

a@wackyverse.com - www.wackyverse.com

pupil Page



No more pollution of our atmosphere



If children ruled the world vegetables would be banned and adults sent to bed at eight right across the land.

Teachers would wear uniform and be told what to do, they'd have to sit in rows all day with no trips to the loo.

Weekends would be sunny school dinners would taste great, grannies wouldn't try to kiss and parents wouldn't be late.

Things would be much better, if only for a day, so come on children everywhere it's time to get our way.



All schools would be close to the seaside.

PE Lessons EVERY DAY!



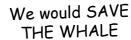


An END to BULLIES



MORE 'FUN' science experiments!

SNOW in July





Poetry Points from Children's Poet

Andrew Collett

Email Andrew or Play Games on www.wackyverse.com Email: a@wackyverse.com

To Do!

You are going to write a list of all the things you would like to see in the world - all the things which might change it for the better. From stopping cruelty to animals to having more PE lessons, you should have plenty of ideas. Silly ideas like central heating for playgrounds are a good choice too! Try to choose one sensible for every silly idea!

Works as save

Teacher Tips

Before You Start

This is a simple and fun activity. Start off by reading the class some football poetry. See extension sheet 10.

There is plenty of scope here for the inclusion of simple football chants, claps and debate on the 'best' football team in the world. Which, of course, is Newcastle United!



The Next Step

We're looking to collect a list of as many odd things as possible - the stranger and the more useless the better! This could include empty pop cans, flat footballs even second-hand fireworks ... children's suggestions do not have to exist. Encourage children to INVENT their own useless objects like fireproof matches or an inflatable dart board.

Possible Problem Areas

In any football poem piece it is too easy to get distracted with talk of 'THE GAME'. There are generally very few problems with this activity. However, the humour of the piece relies on the children collecting odd-ball items for their poem. So they will need to choose these very carefully.

Objectives

To develop a list poem. To encourage children to think imaginatively about useless objects.



And Finally ...

Using the poem's structure, children will need to replace my ideas with their own.
This activity lends itself readily to drama work with children creating their own adverts to proclaim the virtues of their own 'waterproof teabags' or 'silent alarm clocks'. As a way into creating adverts, see ways of ADVERTISING A POEM - Extension 5.

Poetry Points from Children's Poet

Pupil Page



A freezer for Eskimos
Combs for bald-heads
Diet celery
Ejector seats for helicopters
Fireproof matches
Motorcycle seat-belts
Non-stick Sellotape
Reduced calorie water
Second-hand fireworks



What A Save

Our school goalie saves beer mats and little bits of chalk, he saves old rubber bands and parrots which won't talk.

He saves double-sided playing cards and doughnuts with no hole, it's just a shame our goalie can't ever save a goal!


MORE CRAZY INVENTIONS

Self-stick frying pan
Umbrella with a skylight
Unsinkable submarine
Waterproof sponge
Silent alarm clock
Waterproof teabags
Underwater hairdryer
See-through blinds
A cordless bungee jump
Black highlighter pen
Inflatable dartboard



Make a list of as many useless objects as you can think of: empty pop cans, flat footballs etc. However, to make your ideas more interesting, look at my list of crazy and really useless objects. See if you can come up with some of you own. Use these to re-write my poem about a goalkeeper who saved EVERYTHING -

except GOALS!



A I G II ...

Andrew Collett

Attention

Teacher Tips

Before You Start

Get the class to make a list of all the things which they would not like to do. Get them to consider such areas as clothes they would not want to be seen wearing, people they would not want to be seen with, places they would never go etc. The more extreme the examples then the more original the end piece is likely to be.

Possible Problem Areas

There should be few problems here, although some children will need to be steered away from examples which could perhaps be considered as silly. Humour, of course, is always welcomed. There is plenty of scope for humour within this piece.

Objectives

To develop a simple list poem using a given structure.



The Next Step

Get the children to share their ideas. Working in groups, ask them to put on their 'editor's hat' to decide which ideas might be worth including in the piece. Encourage the use of rhyming couplets, as appropriate. However, do not make this a requirement. As in all poetry efforts, rhyme will come with confidence when the writer is ready to include this.



And Finally ...

The children should now have a raw collection of ideas. Get them to look at the simple structure of my poem. Ask them to place the 'best' of their ideas within the structure of the first and last two lines. In other words, put their own ideas in place of my own.

Poetry Points from Children's Poet

Andrew Collett

 $a@wackyverse.com \ -www.wackyverse.com$

pupil Page

Attention Seeker



My brother will:
stand on his head,
try to play dead,
pull funny faces,
wear coloured braces,
climb a tall tower,
get dressed in the shower,
hang upside-down,
dress like a clown,
in fact, anything you mention,
just to get Mum's attention!

To Do!

Try to think of all the things you would never want to do. Your ideas could be to do with places you would never want to visit, people you would never want to be seen with or even clothes you would never want to wear.

When you have your ideas, see if you can replace some of my own ideas in this poem.





Poetry Points from Children's Poet

Andrew Collett

Revolting Recipes

Seacher Tips



Before You Start

Immerse the children in revolting rhyme. Roald Dahl is an obvious choice here. Though you might also consider the work of an ex-teacher from Lincolnshire!! Children always welcome the freedom to discuss the unmentionables of cow pats and dirty socks.



Possible Problem Areas

The obvious problem here is that this activity could develop into a session devoted to bodily functions. Ground rules need to be set and the point made that humour needs to be subtle and not *too* obvious. This activity is therefore something I would only attempt with a group of children I knew well.

Grill

The Next Step

Writing revolting recipes requires a lot of maturity from the children. They need to decide between what ingredients are horrible but funny and what are simply plain rude. So, ask them to collect together as many horrible items as they can: green socks, old earwax ... try to get them to pair these up with different kinds of foods: cowpat cake! See Extension sheet 6.

Objectives

To develop children's awareness of a wide variety of language: the language of the recipe. To promote the fun factor in writing.



And Finally ...

Children should have a good selection of revolting food ideas, from maggot mincemeat to dandruff stuffings. Look at cookery books to explore the language of a recipe. See the pupil sheet for suggested vocabulary. Now children should be ready to put together a recipe for one or more of their revolting dishes they could even make them!

Poetry Points from Children's Poet

pupil Page



scramble flavour

Revolting Recipes

Poil

pi_{ckle}

roast

stew stuff

Pour in a pimple, squeezed freshly today with two maggots still juicy and fat, then drop in some dandruff, fluffy and light, from the hair of a flea-covered rat.

microwave

Then bring to the boil, for ten minutes or more, adding two toenails to make it a treat, then stir in a sock, going green down below from the smelliest of dirty great feet.

Poach

Flick in a fingernail, drip in some dung, dice-up the dead skin from your toes, before whisking it up with a dozen wasp wings and the dribble from a dog's nose.

batter

Then serve it all with blisters and boils and bluebottles which haven't been fed, and after a mouthful you'll work-out why they call this best belly-burn spread.



To Do!

Read as many revolting rhymes as you can find. See extension sheet 7 for examples. See if you can invent some ideas for revolting recipes. See extension sheet 6 for some ideas on this. Choose one of your revolting ideas and, using the 'cookery language' on the pupil page, see if you can invent a recipe to turn your teachers' faces green!

bake steam



Poetry Points from Children's Poet

Andrew Collett

Seacher Tips

hands

bonfire

Before You Start

The best way into this poem is for the children to have had recent or immediate experience of Bonfire Night. As this is an occasion which most children love, then there should be few obstacles to inspiration. Wait until the day after Bonfire Night before inciting an impromptu chat about the children's evening.

toffee apples

pets

Possible Problem

Areas
As the children begin to collect their bonfire night words together, they will automatically add words to clarify these.
Those sausages could be sizzling and those rockets racing. This is an on-going process so encourage this.
They may want to invent their own sound words and onomatopoeic words

Objectives

To develop a LOUD poem for performance using the format of two words per line.



The Next Step

Children will soon be spilling over with tales, exaggerated and otherwise, of their own bonfire experiences ... the biggest rocket, brightest catherine wheel, loudest cracker etc. Get them to make a list of all the things they can remember. From cheers to chattering teeth, bonfires to baked potatoes - there should be plenty to write about.



And Finally ...

In order to develop children's ideas further, use the FIVE SENSES exercise to help develop a strong list of onomatopoeic and 'action' words. In groups, operate a system of selection as children try to pair their bonfire words with these. Encourage noise as children experiment with reading and performing these as part of their selection. Extension 9

Poetry Points from Children's Poet

pupil Page

bang

shriek

fizz

scatter

Firework Night

dazzle

shoot

whiz

Bonfires blazing children gazing fireworks flashing, people dashing, jumps gymnastic colours fantastic planet-chasing rocket-racing faces glowing crowds all growing!

Stars in flight, on firework night.



To Do!
Write down as many things as you can remember about bonfire night. Try giving one or two-word answers. Ideas might include catherine wheels, rockets, stars, bonfire, toffee apples etc. Now, see how many SOUND & ACTION works you can collect. Try whiz, bang, whirr, shriek, roar etc Try to match your words with those in your first list.

explode

Poetry Points from Children's Poet

Andrew Collett

Maths Kennings

Teacher Tips

Before You Start

Ask the the children to make a list of all the things they can think of which have a connection with maths. This is best done on large sheets of scrap paper leaving space around each word.

These can be as broad and as general as the children like.

Possible Problem Areas

Children will have no problem in listing items connected with maths.
Where they might find problems is in the concept of listing 'properties' of items.
Whilst they will be able to list the basic function of an object, they might find it difficult to extend this.

Objectives

To juggle with words in order to explain away common mathematical concepts and equipment in a novel and new way.

The Next Step

The children are now going to list the properties of some of their objects as well as the jobs that they perform and their overall importance. These can be scribbled on the large paper around the chosen word. For example, on time, properties and uses might include - keeping a date *or* for being the mostwatched item in the last half an hour of school.

And Finally ...

In pairs, get children to read out their descriptions to each other. The other child will need to guess what this item might be. Such an exercise serves to heighten the writer's descriptive senses as he argues with the other as to exactly what he intended and what has been described. It should now be time to write!

Poetry Points from Children's Poet

Andrew Collett

a@wackyverse.com - www.wackyverse.com

pupil Page

Maths Kennings

Scales

They're a cupboard-creature weights-teacher, recipe-maker diet-breaker cake-mixer and postage-fixer

Maths Problem

It's a brain-teaser mind-squeezer, pencil-stopper head-popper patience-tester, and number wrestler!



Money

It's a happiness-spreader problem-shedder power-giver luxury-liver life starter it's paper barter!

To Do!

Make a list of as many mathematical objects and concepts as you can possibly think of.

Leave plenty of space around each of these. Now, around your objects and concepts, try to list some of the jobs these perform.

The more off-beat or unusual the job the better. Read the above poems - it's now time to have a go yourself!



Poetry Points from Children's Poet

Andrew Collett

Teacher Tips

Look Twice

SEE EXTENSION SHEET EIGHT

Before You Start

Start with sharing the sheet on OPTICAL ILLUSIONS. These visual teasers should prompt children into a discussion on different ways of looking at objects. Pupils always enjoy these and will often throw up some off-beat interpretations for the drawings. Encourage this.

Possible Problem Areas

This is a difficult piece to tackle and will need plenty of pre-work. However, once children understand the idea their imaginations will usually run riot with suggestions. There will be some who 'can't see anything'. Remind them that they are not necessarily looking for the whole object they must fill in any gaps with their imaginations!

Objectives

To encourage children to look at everyday objects in a new light.

The Next Step

Read the poem EVERYDAY OBJECTS. As you get to the second or third verses, children should be getting some notion of what will be required of them. Prompt them for their own suggestions before reading those in the poem.

Now ask them to make a quick note of as many animals, objects etc as they can think of.

And Finally ...

Using the animal/object listing, in order to get children to consider looking at everyday objects through the 'eyes' on an animal or creature.

To a mouse a jigsaw puzzle is crazing paving or an aeroplane is just the big brother of a bird.

Extend this to your inanimate objects. See the pupil sheet for further ideas.

Poetry Points from Children's Poet

Andrew Collett

a@wackyverse.com - www.wackyverse.com

pupil Page

Raindrops are the teardrops of angels.

Look Twice

A street light is

a spaceship just landed with one foot on the ground, two halves of a cymbal with none of its sound. That's what a street light is.

An old woollen sock is

a snake's sleeping bag one half of a pair, a nose-bag to niff if ever you dare. That's what a woollen sock is.

A bathroom sink is

a swimming pool for midgets an ocean of one, a wet waterfall quickly undone. That's what a bathroom sink is.



The moon is a silver button: one push and night time is over

To Do!

Make a list of animals or objects. Using EXTENSION SHEET 8 you are going to try and imagine one thing your animal or object can see. However, you are not looking at this one thing through YOUR eyes, but through the eyes of your animal or object. What do you think it could suggest - think SIZE:



A telegraph pole is

a toothpick for giants a man long and thin, a tree straightened out, one very large pin. That's what a telegraph pole is.

A letter box is

a man without teeth a metal suitcase, a person who's gone all red in the face. That's what a letter box is.

All things are giants and dragons, or tiny white mice, in fact, anything you want, if you care to look twice!



Poetry Points from Children's Poet

Andrew Collett

Teacher Tips

In A World Without Maths

Before You Start

Ask children to think of all the times that we use maths in our lives. Try to get them to consider some of the less obvious examples, such as the role of maths in major sporting events, predicting the weather, running computers and the massive impact these have on our lives.


Possible Problem

Areas

There should be few problems here. It's helpful to have plenty of visual pompts to really get them to consider that maths contributes to the most mundane as well as the more spectacular aspects of our lives from the reading of a gas meter to how missiles find their targets.

Objectives

To demonstrate that maths is an integral and vital part of our lives. To put together a simple list poem to reflect this.



The Next Step

By now, children should have a good stock of ideas. If not, encourage them to browse through information books in your library to really get a good cross-section of ideas. Notes can be taken in the form of the object/event etc and the role maths plays in this. For example, fitting carpets = knowledge of area. Carpenter - knowledge of measurement.

And Finally ...

Read my poem to the children.
They are going to borrow the structure of this piece, beginning,

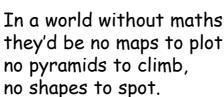
'In a world without maths they'd be no

The formula for this poem can readily be applied to other areas ... a world without science, history, roads etc

Poetry Points from Children's Poet

pupil Page


In A World Without Maths



They'd be no money to spend no trains on time no graphs to shade, no rhythm to rhyme.

They'd be no bills to pay no roads to plan, in a world without maths we'd all be in a jam!





To Do!

Consider all of the ways in which maths is used in our lives. Try to imagine some of the more unusual and perhaps more powerful uses of maths.

Read my poem. Using the structure, 'In world without maths' add some of your own thoughts of what a world without maths would really be like.

What's the longest piece of furniture in a school?

The multiplication table!

Poetry Points from Children's Poet

Andrew Collett

Maths Epitaphs

Teacher Tips

Before You Start

Dig-out as many epitaphs as you can. See the pupil sheet for some general examples. These will readily lend themselves to some improvised drama work. Writing epitaphs should be fun so give your group plenty of time to immerse themselves in the language of these.


Possible Problem Areas

Epitaphs use puns and wordplay as part of their appeal and humour. These can be difficult to explain. A good way around this might be to start the session with the sharing of some jokes from the children - always a rich source of puns and plays on words.



Objectives

To consider some of the characteristics and qualities of maths concepts and apply these to a piece of humorous yerse.



The Next Step

Write down a list of mathematical vocabulary. Write beside each word a possible cause of its imagined 'death'.
Money - fancied a change. Clockwise - became foolish. Now, look again at the example epitaphs. These should provide a framework and structure for some of the children's ideas.

And Finally ...

If someone is stuck, a good way in is to invent a birthplace for a maths concept 'Here lies the body of a cube from York/ Hull/Greece ... this allows for endless rhyming patterns.

Poetry Points from Children's Poet

Andrew Collett

a@wackyverse.com - www.wackyverse.com

pupil Page

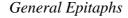


The body of the kilogram has been finally found after being beaten for good by the English pound!

A number passed away without any fuss, when it was deleted by a large abacus.

No one can believe it it's broken the nation, for it is the death of multiplication.

Everyone thought, being so clever, that multiplication could go on forever.



Traffic Warden

At the traffic warden's grave no-one stops to pine, on account of the meter and double-yellow line.!



Read the maths and general epitaphs. In pairs, see if you can act-out one or more of these. The more 'over-the-top' you are with these, the funnier they will appear. Make a list of as many maths concepts as you can. Write down ways in which they might have met their maker. Now, have a go yourself at writing a maths epitaph!

Rosehip

Rosehip, the fortune-teller, here lies dead, she could have saved herself if she'd only looked ahead!

Green Fingers

Here lies the body
of a gardener from Leeds,
so do please take a cutting
if you're after some seeds!

Poetry Points from Children's Poet

Andrew Collett

Weights & Measures

Teacher Tips

Before You Start

From kilograms, grams, metres, centimetres, millimetres perhaps even imperial units jot down a list of all the ways in which we try to measure the world around us.

Possible Problem

Areas
Problems will occur if
children don't know the value
of various weights and
measures. Pre-work on this
is obviously important.
Children might simply list
things that are a centimetre/
metre long. They need to
think imaginatively about
their ideas. A centimetre
might be a a fairy's wink, a
spider's smile etc

Objectives

To develop a heightened sense of spatial awareness. To extend mathematical learning into the realms of children's imaginations.



The Next Step

The idea for this activity is simple. You will be asking the children to consider all of the things which might be the length of a centimetre, metre etc or weigh a gram, kilogram and so on. Ask children to consider some of the less obvious examples. Prime them with some poetry which relies heavily on imagery and point them in the direction of the possible themes for these on the pupil page.

And Finally ...

Try to encourage some sort of selection process with ideas as children will inevitably have a large collection of fairly obvious suggestions. Borrow the very general structure of my poem to generate an example for each unit of measure.

Poetry Points from Children's Poet

Andrew Collett

a@wackyverse.com - www.wackyverse.com

Pupil Page

Weights & Measures

A millimetre is a distant star, a spark from a firework or a door left ajar.

A centimetre is a bee standing still a gentle snowflake or a giant's pill.

A metre is nearly a leap, or how wide I stretch when fast asleep.

And a kilometre is too far to run, a breath of wind and one step to the sun.

the sea ice snow
taps
stars
waves
jewels
frost
clouds

POSSIBLE THEMES

USE THESE THEMES TO HELP YOU THINK UP A WIDE SELECTION OF IDEAS!





Why did the number pull a silly face?

It was trying to do some mental maths.

To Do!

Jot down all the units of measure you can think of. These will include kilograms, grams, metres, millilitres etc.

Read the poem. This lists a handful of objects, sometimes real, sometimes imagined, that correspond to centimetres, metres etc. See how many ideas you can think of for each unit of measure.

Poetry Points from Children's Poet

Andrew Collett

Teacher Tips

Shapes

Before You Start

Take the children out of the classroom to the playground, the field - in fact anywhere where there might be opportunity to see a wide variety of buildings, trees and other points of interest. Tell them that they are all being shape detectors - they are looking for shapes or bits of shapes hidden in everyday items.


Possible Problem

Areas

Children can find imaginative work difficult. They may complain that they can't 'see' anything. Much pre-work will have to be done if they are to challenge and re-examine the world around them. First suggestions are likely to be fairly basic: triangle in roof eaves, rectangle gardens etc. These are fine as a starting point.

Objectives

To encourage children to think imaginatively whilst consolidating their knowledge about the properties of given shapes.



The Next Step

Get them to jot down some basic shapes: square, circle, rectangle etc. Around these, they will need to write down all that they can see which use all, or part of these shapes. So, they may not be able to spot anything with a full triangle, but may note that, perhaps, two edges of a grass border might look like a triangle which, perhaps, has been half eaten.

And Finally ...

My poem uses a very simple structure. Each verse will begin with whatever the shape appears to be. As stated, it's important to steer children away from looking for whole shapes - prime them to look for suggestions of shapes. Get them to look at objects from different angles, upside-down etc to try and spot a hidden shape.

Poetry Points from Children's Poet

Andrew Collett

pupil Page

star

octagon

semicircle

polygon

trapezium

Shapes

A triangle is a tent to explore, a shiny shark's tooth or an odd-looking door.

A circle is a face without fun, a round-a-bout or simply, the sun!

rhombus

kite



A rectangle is a square too wide, a letterbox or a place to hide.

And a cone is a lighthouse at night, some arms open wide or half of a kite. triangle

pyramid

cube

cuboid

cylinder

cone

square

rectangle

pentagon

To Do!

Think of as many different shapes as you can. There are many on this page to help you. Jot some of these down. Find a spot from where you can observe the world around you. See if you can spot some or part of these shapes in objects you can see. Be imaginative - you don't have to se the whole shape ... see my poem!

hexagon

Poetry Points from Children's Poet

Andrew Collett

What Parents Say

Teacher Tips

Before You Start

This is a simple poem designed for a performance piece. Give everyone a few minutes to come up with a couple of daft questions that their parents are always asking them. By this we mean questions which really have a secondary meaning. EG 'Do you think I'm made of money,' meaning, of course, you can't have any.



Possible Problem Areas

This is not an exercise for young children. I have used this with Year 5/6 and beyond.

Beyond the age issue, there should be few problems with this activity.

Objectives

To get children on their feet and performing their own simple list poem as part of a group.

The Next Step

Get them to share these questions with one another. There should be plenty of common ground amongst youngsters here and discussion will quickly throw-up more daft questions that parents like to ask.

And Finally ...

Use a large space, give out poster-sized paper and big pens. Get them to borrow the format of my poem and insert their own three questions. Once they have this in poster form they should readily be able to put together a simple sketch to demonstrate their poem.

Poetry Points from Children's Poet

Andrew Collett

a@wackyverse.com - www.wackyverse.com

Pupil Page

What Parents Say

When will you stop acting like a child?

Are you listening?

What Parents Say

It's funny the things that parents say like:

What do you look like? What kind of music do you call that? What time do you call this?

It's funny the things that parents say.

All questions. No answers.



Do you think I've got six pairs of hands?

Do I have to repeat myself?

To Do!

Parents are always asking questions. See how many you can think of. Put together a short sketch to demonstrate one or more of your parent questions. For example, WHAT TIME DO YOU CALL THIS, could involve you coming home late one evening together with a short confrontation Now use some of your questions in the poem as above



Poetry Points from Children's Poet

Andrew Collett

The Recipe

Teacher Tips

Before You Start

Get the class to write down a few headings about the sorts of things that they enjoy doing with their time. This could be anything from cycling to fishing, football to dancing. Try to avoid the all-too common response of watching television.

Although, with many, this may be the only response.

Possible Problem Areas

One of the stengths of this activity is that it is pupil-lead and children are allowed to demonstrate their expertise and knowledge in their chosen subject. There will be a minority who are unable to demonstrate an interest in very much of anything. Broaden the scope of this to include Playstation games or television programmes.

Objectives

To take a subject, any subject, and write about it as if it were a recipe.



The Next Step

With a few suggested headings, there should be scope for plenty of ideas. In discussion, try to focus on one or two common activities and ask children to suggest what really makes their activities successful. It might be that a good party needs plenty of friends, loud music, no parents etc. Or a great fishing outing might require a calm day, a certain type of rod? Get them to choose their subject.




Poetry Points from Children's Poet

Andrew Collett

And Finally ...

Read out the 'cooking' words on the pupil sheet. Discuss that these are also used outside the context of cooking - people can 'boil' with rage, an interviewer can 'grill' a politician or you can 'bake' in the sun. Children will need to divide a page into two, add cooking words on one side and the ingredients (the qualities of your chosen subject) on the other.



scramble simmer season

474

liod

stew stuff

roast

A Recipe for a Magical Day at The Seaside

microwave

Take one beach, soak in sunshine, gently drip jewels into rock pools, add the promise of buried treasure.

Poach

Season with sand castles and the sound of a seagull's song. Mix in melting ice-cream, sinking sand,

batter

stories of mermaids and one old shipwreck.

Finally, add children. Then watch and wait.

bake

steam

To Do!

Choose an activity. Write down all the things which go together to make this successful. If it's a football match, it might be that it needs fans or having David Beckham on your team! Divide a page into two. On one side write down these qualities, on the other see if you can match some of these to the cooking words as above.

barbecue



Poetry Points from Children's Poet

Andrew Collett

Letter Shapes

Seacher Tips

Before You Start

Explain to the children that they are going to be shape detectives. Have a large letter drawn on the board, but concealed by black paper. Slowly start to move the paper away. Ask them to put up their hand as soon as they spot a shape. So, an emerging 'C; could be a small bridge, train tunnel, a half-moon or, finally, half a giant's ring!

Possible Problem

Areas

In every class there always seems to be a minority of children who cannot 'see' anything other than the letter; they're unable to extend their imaginations in this way. Prework is clearly the answer starting with some very simple shape poems, such as those in the appendix. A prelude to this can also be the use of those trick MAGIC EYE pictures.

Objectives

To develop and refine chldren's natural sense of image and imagery. To relate their understanding of this to the wider world of poetry.



The Next Step

Keep repeating the above. Ask children to move around the room to look at their emerging shape from different angles, upside-down or through half-shut eyes. So, a capital 'A' could be a space capsule, a forgotten pylon, the tip of an iceberg or a flooded valley. Remind children that they do not have to 'see' the whole shape it could be that B is only one half of a snowman or F is a flag with its tummy missing!

And Finally ...

There is no 'right' answer in this and the wackier the ideas the more fun the activity will feel. Get them to consider the wider world of giants, pixies, goblins in their discussions as to what something might remind them of. Follow-up the activity with passages strong in imagery to help define the links between this activity and poetry. See appendix.


Poetry Points from Children's Poet


Andrew Collett


eupil Page

This Page Illustrated by Steve Weatherill www.babygoz.dabsol.co.uk
Illustrator and Author



















Scribble down some letters on a sheet of paper. Try turning these upside-down, left and right to see whether one part of their shape reminds you of anything. Have a look at the shapes on this page. See if you can use these ideas to help you with your own letter shapes.







Teacher Tips

The Wind

SEE EXTENSION SHEETs 2/3

Before You Start

The best stimulus for this poem is obviously a windy day! If possible, show the children broadcasts from the National Geographic archive on this subject. All children will have experience of windy days, so ask for examples of how this affected them, their street, neighbours etc.

Possible Problem

Areas
This poem does require a good deal of pre-work and is usually best tackled as part of an overall project on weather. However, children always have a deep fascination for the weather and so will have much to draw on from their own experience and enthusiasm. Use extension sheet 2! Impress on children that there is no 'right' answer.

Objectives To develop a si

To develop a simple list poem using a given structure.

To perform a short poem to the class.

The Next Step

Brain-storming could be the next step with children collecting together as many 'windy' words as possible. However, as such an activity can soon run out of steam, ask for a list of all the things children *might* find outside - anything from telegraph poles, trees, people, fences etc ... Making this into a competition of who can collect the most usually helps. Now read the poem, WIND.



And Finally ...

Using the extension sheet as a prompt, ask children to add how their objects are affected by the wind: leaves TWIST, doors SLAM etc. We now have the beginnings of a list poem. Using the second extension sheet (Number 3) these can be extended through metaphor and simile: Leaves twist like a ballerina; doors slam like a clap of thunder

Poetry Points from Children's Poet

Andrew Collett


a@wackyverse.com - www.wackyverse.com

<u>Pupil Page</u>

The Wind

Wind





It pulls at your clothes it tugs at your hair, it whispers on windows to make people stare.

It rattles your rooftop it creaks past each tree, it charges down chimneys and roars with the sea.

It climbs with each cloud it dives down below, for wind is with you wherever you go.

Windows Rattle

To Do!

Make a list of as many objects as you can which you can see outside - these could include telegraph poles, fences, trees etc. Spend about ten minutes on this as the list is obviously endless. Now, read my poem WIND. Imagine yourself on a windy day and try to add one word to each word in your list to describe how your object is affected by the wind.

Use extension sheet 2/3

Water Ripples

Doors Slam

Clouds Race

Cupboards Clatter

Poetry Points from Children's Poet

Andrew Collett

Teacher Tips

Funny Folk

SEE EXTENSION SHEET ONE

Before You Start

Children are naturally well-disposed to rhythm and rhyme. Immerse them in lots of short nonsense poems, play rhyme snap, 'mime the rhyme' etc. Pick out names from children in the classroom and try to find rhyming pairs for these. Using surnames (Master/Miss) will usually amuse

Possible Problem Areas

The greatest obstacle to success is usually that of managing the children's enthusiasm for this activity. See **extension sheet 1** to support this piece. Some children can find it difficult to collect names, so dish out a few phone books and they can work on their reference skills at the same time.

Objectives

To build on children's love of rhyme to compose a selection of nonsense rhyming couplets.

The Next Step

Rhyming children's names with words is always popular, despite this being such a simple activity. In such an oral exercise, children will quickly begin to extend their nonsense pairs to sentences 'Miss Sally Patch loved to scratch Master Pike ate his bike.' The subject of near-rhymes will emerge. Established poets use them so, their use is acceptable here

And Finally ...

Almost as much as children love to rhyme their own names, they enjoy creating names themselves. Extend titles using Doctor, Sir, Lady etc Encourage them to come up with as many nonsense names as possible: Miss Higglebottom, Sir Squeezealot. They can use some of the my own suggestions.

Poetry Points from Children's Poet

Andrew Collett

a@wackyverse.com - www.wackyverse.com

Funny Folk

SEE EXTENSION SHEET ONE



Arthur Needy was always GREEDY.

Cousin Ross was ALWAYS CROSS!



Jimmy Dare lost all



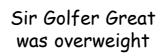
his HAIR!



Master Mule was just SO COOL!




Cousin Fred fell out of bed





See how many names of people you can collect ... you can use some from this page or make-up ones of your own. Now you have your list of names, try to rhyme each name with a rhyming word. They don't have to make sense we're doing NONSENSE POETRY. Now try putting ese in sentences like t ones on this page



Johhny Coke went up in SMOKE.

Poetry Points from Children's Poet

Andrew Collett

Before

Teacher Tips

Before You Start

Ask the children to make a list of all the things they consider to have always been in the world - non man-made These could objects. include mountains, lakes, stars, animals, rainbows, scent, snowflakes, earthquakes, ferns etc. A traditional collection of poetry and reference books may help to stimulate ideas

Possible Problem Areas

Any problems usually revolve around children choosing inappropriate examples for their piece. Stress that examples must be things which everyone can identify with. So, 'Before Mum did the washing-up/Dad built a shed/I got a railway set' and other similar contributions would obviously be discouraged.

Objectives

To develop a list poem. To encourage children to think imaginatively about some of the great events and inventions which have affected our lives.

The Next Step

Now ask the children to consider all the MAJOR man-made objects, inventions or events. To avoid a list of TV, computer etc I find it useful to exclude anything from the 20th century - at least for the first 10 minutes. A good list might include the pyramids, Roman baths, the flushing toilet, canals, the steam engine, the printing press etc

And Finally ...

Children now need to select some of their examples. Extend this by defining the role of each object or event. Look for ways of describing this in as imaginative and colourful way as possible.

Before:

The first rainbow painted itself across the sky The first star winked down at a new world

Poetry Points from Children's Poet

Andrew Collett

Timeline of Inventions & Discoveries:

Pottery: 7900 BC Wheel: 3200-3500 BC Toothpaste: 300 BC Paper: 105 AD Printing Press: 1450

Pencil: 1565

Microscope: 1674 Light Bulb: 1879 Battery: 1790 Internet: 1973 CD: 1980 DVD: 1995



Before spacemen reached for the stars.



Before music sang its first tune

Before


Before mountains found their place and raindrops knew their way.

Before questions had an answer and children ran to play.

Before oceans knew their name and sunshine filled each dawn.

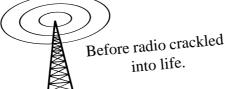
Before the world began to spin, Magic was born.

Before the first snowfall painted the world white.





reached for the skies





Make a list of as many things in the world which you consider to have always been with us. This could include the sea, cliffs, sky anything. Now, make another list of man-made objects, inventions or major events - see examples around this page. Look at the poem. Starting each line with 'Before ...' add your own ideas & my last line



Before the first bicycle made people stare.

Poetry Points from Children's Poet

Andrew Collett

Friends

Teacher Tips

Before You Start

Read the poem. Open a discussion on what makes a good friend.
Hopefully there will be a consensus that we all need friends and that it isn't always easy to stay friends with someone.
Try to develop the discussion around what it might feel like to have no friends at all.



Possible Problem Areas

Friendships are always a sensitive issue for young children. In every class there is usually at least one child who senses that he/she is isolated from the mainstream of friends. Make it a condition that names are not mentioned in your initial classroom discussion. Children are always too eager to tease 'victims'.

Objectives

To enable children to consider the value of friendships. To promote PSE work within the classroom. To develop a list poem around a given structure.

The Next Step

Ask the children to consider all of the things that they would never want to do or would never dare to do. It could be that they wouldn't want to eat a certain food, watch a certain TV programme, wear certain clothes, kiss their sister goodnight etc. Encourage off-beat and odd ideas here! Their suggestions do not have to come from their own experience.

And Finally ...

Look at the poem, Friendship.
Using the structure of this children will need to borrow the first and last two lines.
Try to encourage rhyming couplets as they select their own things that they would never want to do. This can be developed in a 'Certificate of Friendship' - written to an anonymous friend in the class.

Poetry Points from Children's Poet

Andrew Collett

a@wackyverse.com - www.wackyverse.com

pupil Page






Friends

If you'd be my friend,

I'd paint myself blue live in a shoe, ride up to space run any race, stay up all night take on a fight, share my last sweet have nothing to eat, and smile without end if you'd be my friend!

To Do!

Think of ALL the things you would NEVER want to do.
This could include places you wouldn't want to go, scary people or animals you wouldn't want to meet, TV programmes that you don't like etc. Don't just put 'watching news' try, 'watching the News for two months' Now, add your ideas to the poem.



Poetry Points from Children's Poet

Andrew Collett